

CONTENTS

3	ABOUT HYBRID VENTILATION
4	XBOXER HYBRID VENTILATION
5	XBOXER HYBRID RUNNING MODES
6	XBOXER HYBRID DEVELOPMENT
7	REGULATIONS
8	PERFORMANCE, TECHNICAL INFORMATION AND DIMENSIONS
9	ANCILLARIES AND DIMENSIONS
10	LPHW
12	CONTROLS AND SENSORS
13	CONTROL STRATEGY
14	DUCTED INSTALLATION
16	CONSULTANT SPECIFICATION

PROUD TO BUILD BRITISH



We've been pioneers in new air technology since 1966. Our heritage is in the design and manufacture of fans and ventilation systems. We put our energy into efficient ventilation so you don't waste yours.



Pioneerin

We lead the way in product innovation with a stream of ground-breaking products over decades.



Aaile

We're one of the UK's leading manufacturers, covering both residential and commercial air quality. We offer innovative advice and provide flexible solutions.



Attentiv

We're expert listeners, rising to any challenge and going the extra mile for our customers. We add value by solving problems. We sell solutions, not fans.



Truste

We have a reputation for our build quality. We establish long term relationships and are always transparent with our test data.



Expe

Our team is made up of over 600 people, 50 of which have over 25 years' experience. We have the skills and knowledge to help find the best solution for our customers.



Persona

We work closely with our customers and can provide bespoke solutions to meet their specific project needs. Many of our product ranges were developed this way.

"Our expertise, experience and innovation is what makes us stand out from the rest of the market."

Wayne Glover, Managing Director, Nuaire.



For help with selecting a unit, speak to us on 02920 858200 or email: enquiries@nuaire.co.uk

ABOUT HYBRID VENTILATION

ILATION

Hybrid ventilation strategy

For projects where guaranteed airflow or demand control ventilation is required - such as science labs, design technology rooms, server rooms or catering kitchens - Nuaire suggests the use of mechanical ventilation. However, classrooms can benefit from a hybrid ventilation strategy providing high levels of energy efficiency

and indoor comfort.

Nuaire would advise against ventilating by openable windows only and instead recommend a hybrid ventilation strategy. Using fan assisted or demand controlled hybrid ventilation, provides energy savings whilst maintaining superior thermal comfort compared to a system using only windows.

xboxerHybrid

Hybrid units are primarily used in classroom environments due to their low energy consumption and therefore low SFPs. Mixing ventilation, which allows heat re-use within the space, also provides high seasonal efficiencies, ensuring heat loss from a space is minimal whilst air change rates are

maintained.

Hybrid ventilation, or mixed-mode

ventilation, is a ventilation strategy

utilising pure ventilation techniques

to supplement natural airflow rates

when conditions, such as CO₂ levels

and temperature, are unsatisfactory.

coupled with mechanical components

Nuaire's XBOXER Hybrid range has been developed to meet an increased demand from customers for hybrid ventilation. As experts in mechanical ventilation, we have approached product design from a unique approach. Like our XBC heat recovery units, Hybrid is part of our XBOXER range and leans on award-winning mechanical credentials. The XBOXER range is a suite of units designed specifically for school projects and allows us to provide a complete school offering.



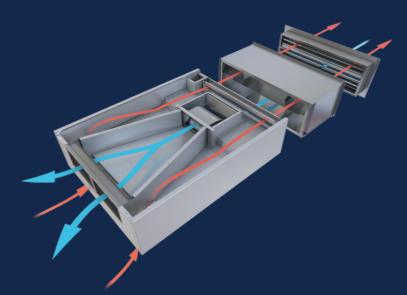


XBOXER HYBRID VENTILATION

Designed for classroom spaces, the XBOXER Hybrid uses pure natural ventilation with mechanical assistance to aid in achieving higher flow rates in hotter weather and tempered recirculation in colder weather.

Part of the XBOXER range, Nuaire's Hybrid leans on award-winning mechanical ventilation design paired with industry-leading natural ventilation techniques resulting in the best unit of its class. Latest EC motor technology ensures lower SFPs, meaning a greener and much more energy efficient offering.

For a better hybrid ventilation solution, choose Nuaire.



CODING XB-H130M-P


XB - H 130 M - P

SAMPLE CODING


- 1. XBOXER range.
- 2. Hybrid.
- 3. Unit size 130 or 260.
- 4. 'M' Master or
- 'S' Secondary (130 units only).
- 5. Painted Signal White RAL 9003 (optional).

For other finishes, including coastal, please contact Nuaire.

> SEPARATE QUICK-FIX **→ NIGHT PURGE CEILING BRACKET OR NIGHT FREE** for slab or drop rod **COOLING** available up to 470l/s (260 model).



installation.



LATEST EC MOTORS for maximum efficiency and guaranteed low SFPs.

> ROBUST ALUZINC

CONSTRUCTION

provides long life and

helps minimise on site


installation damage.



TO RECIRCULATION PATH for guaranteed ventilation during


> SEPARATE DISCHARGE

recirculation mode.



EASY-TO-USE CONTROLS


with a control strategy designed in partnership with Siemens and bespoke to the XBOXER Hybrid.



XBOXER HYBRID **RUNNING MODES**

The XBOXER Hybrid will automatically monitor the space and change running mode depending on internal conditions, such as temperature and occupancy, and external conditions, such as the temperature and the weather.


The unit's motorised intake damper will slowly modulate between open and closed depending on which mode the unit is running. To avoid classroom interruption, the damper has been designed to move as slowly as possible, meaning the XBOXER Hybrid damper is one of the quietest on the market. Below are the three running modes the XBOXER Hybrid will automatically switch between throughout the year, depending on conditions:



NATURAL MODE

Pure natural ventilation with no mechanical assistance.


- Intake damper partially opens.
- Stale room air is naturally extracted from the space.
- Fresh external air is naturally supplied into the space.



FAN ASSIST MODE

Motors assisting with natural ventilation, combatting overheating by supplying fresh external air in summer months.

- Intake damper fully opens.
- Stale room air is naturally extracted from the space.
- ✓ Motor assists in supplying fresh external air into the space.



RECIRCULATION MODE

Motors assisting with natural ventilation, whilst recirculating some warm room air to temper supplied external air.

- Intake damper modulates open.
- Stale room air is naturally extracted from the space.
- ♦ Motor assists in supplying fresh external air into the space, with warm room air mixed in.

● ROOM AIR ● EXTERNAL AIR ● RECIRCULATED AIR



XBOXER HYBRID DEVELOPMENT

XBOXER Hybrid has been specifically designed for school classroom environments utilising a hybrid ventilation strategy. The technology is based on a natural ventilation system with fans to aid tempered mixing in colder weather and to achieve higher flow rates in hotter weather. The XBOXER Hybrid range, currently consisting of two models, is Nuaire's first move into the hybrid ventilation market – as such, we have approached product design from a unique point of view, with a focus on proving the mechanical side of the unit.

Early development began in early 2018, with a unit design typical to other hybrid ventilation systems on the market. Supply, extract, intake and discharge were designed as two pathways inside the unit, with an internal damper to open and recirculate warm classroom air in colder months to temper incoming external air and mitigate draughts.

XBOXER Hybrid was tested in Nuaire's AMCA accredited test laboratory. For testing purposes, the unit was treated as a mechanical unit; however, results were not as anticipated.

During recirculation mode, the fan is supposed to supply fresh external air into the room, discharge stale room air and also temper incoming air via tempered recirculation; however, test results confirmed this was not how the fan was operating. In recirculation mode, it was found that the intake side of the fan overpowered the natural buoyancy of the room and began to draw in air from both the intake and discharge paths, meaning no air was allowed to leave the space. These findings confirmed that the typical recirculation design we had initially followed, and a design that is used by many units on the market, does not work

For recirculation mode to work correctly, the recirculation path needed to be disconnected from the discharge path. In late 2018, the team started a new design, separating the recirculation path from the discharge path when the unit is in recirculation mode. This design is specific to the XBOXER Hybrid range and ensures guaranteed airflow in recirculation mode.

Development of the range will continue. Lead Designer on the project, Adam Plimmer commented: "we will be working closely with our customers and looking at their specific requirements to develop the range further and to the best of its potential."



Final XBOXER Hybrid design - XB-H130M model shown.



Original concept for XBOXER Hybrid.

Final design of the XBOXER Hybrid range massively improves on typical industry hybrid ventilation techniques. A separate discharge to recirculation path ensures guaranteed ventilation in recirculation, or mixing mode. This innovation was recognised by the industry. The XBOXER Hybrid range won 'Air Movement Product Of The Year' at the 2020 H&V News Awards.



Judges commented

This winning product was judged a very simple innovative system that has had its design considered in the round – taking in quality, cost, maintenance and environmental impact.

XBOXER HYBRID REGULATIONS

XBOXER Hybrid was designed with all major regulations and considerations in mind. With the importance of wellbeing in schools, BB101 and BB93 were key drivers in the performance of our Hybrid range. Below are some key points from these regulations, and how the XBOXER Hybrid range meets these points.



BB101: VENTILATION, THERMAL COMFORT AND INDOOR AIR QUALITY

BB101 is a guideline for ventilation, thermal comfort and indoor air quality in schools. Some key points from BB101 for natural ventilation (or when hybrid is operating in natural mode) are:

- Daily average CO₂ levels must be less than 1500ppm (during occupied period).
- Maximum CO2 concentration should not exceed 2000ppm.
- The system should be designed to achieve a carbon dioxide level for the majority of the time of less than:

 1) 1200ppm for a new building, and 2) 1750ppm for a refurbished building.
- > Teachers must have control of the ventilation and understand how to use it.

HOW XBOXER HYBRID MEETS THESE REQUIREMENTS (BASED ON A CLASSROOM OF 32 OCCUPANTS):

The XB-HCO2 sensor used with the XBOXER Hybrid range constantly monitors CO_2 and temperature levels in the space. If CO_2 levels in the space exceed 1000ppm, Hybrid will go into Fan Assist mode – if levels rise above 1500ppm the unit will go into Boost mode, ensuring all CO_2 is removed from the space. This strategy ensures levels never go close to the maximum given in BB101. A traffic light indicator comes as standard with Nuaire's XB-HBC key-switch controllers which will indicate when CO_2 /temperature levels are too high in the space. Nuaire offers both switch and key operated wall controllers, giving the teacher complete control over the system.



BB93: ACOUSTIC DESIGN OF SCHOOLS - PERFORMANCE STANDARDS

BB93 sets out a minimum standard for the acoustics of a school and how to demonstrate compliance within the Building Regulations. Some key points from BB93 for natural ventilation (or when hybrid is operating in natural mode) are:

- Indoor ambient noise levels (IANL) should not exceed (values quoted in LAeq, 30mins):
 - Classrooms 35dB new-build, 40dB refurbishment.
 - Lab rooms / Library / Design Technology 40dB new-build, 45dB refurbishment.

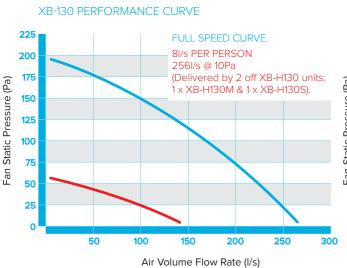
HOW XBOXER HYBRID MEETS THESE REQUIREMENTS (BASED ON A CLASSROOM OF 32 OCCUPANTS):

In Fan Assist mode, Hybrid units have a noise target of 35dB IANL. During testing of the XBOXER Hybrid range, the acoustic levels for each unit were recorded. When performing as part of a system (using the XBOXER Hybrid louvre and wall sleeve ancillary pieces) the XB-H130M performed under 35dB at 128l/s and the XB-H260 performed under 35dB at 256l/s. These levels ensure compliance to BB93, with regards to the sound insulation properties of the unit. Nuaire has also generated a report confirming that the system will give a reduction of at least 32Rw when situated in a classroom, meaning if there is a noise of 65dB outside, the room will still be achieving its 35dB target during normal unit operation.

6

XBOXER HYBRID

PERFORMANCE, TECHNICAL INFORMATION & DIMENSIONS





200 250 300 350 400 450

Air Volume Flow Rate (I/s)

Curve based on typical classroom with 32 occupants.

XB-H130 TECHNICAL AND ACOUSTIC DATA

	VOL. PER PERSON	VOL FOR 16 PEOPLE	FAN STATIC PRESSURE	NOMINAL INPUT POWER		SOUND POWER LEVELS DB RE 1pW								
CODE	(I/s)	(I/s)	(Pa)	(W)		63	125	250	500	1K	2K	4K	8K	@3M
VD LIIOOM	8	128	10	16	0.1	39	44	41	41	35	22	17	<16	20
XB-H130M	5	80	4	8	0.1	34	36	36	30	21	<16	<16	<16	10
XB-H130S	8	128	10	16	0.1	39	44	41	41	35	22	17	<16	20
XB-HI302	5	80	4	8	0.1	34	36	36	30	21	<16	<16	<16	10

MOTOR CURREN	NTS
FLC (A)	SC (A)
0.7	0.7
0.7	0.7
0.7	0.7
0.7	0.7

XB-H260 TECHNICAL AND ACOUSTIC DATA

	VOL. PER PERSON	VOL FOR 32 PEOPLE	FAN STATIC PRESSURE	NOMINAL INPUT	NPUT OWER SFP	SOUND POWER LEVELS DB RE 1pW								dBA
CODE	(I/s)	(I/s)	(Pa)	(W)		63	125	250	500	1K	2K	4K	8K	@3M
VP U260	8	256	10	37	0.1	43	43	41	39	33	21	<16	<16	18
XB-H260	5	160	4	16	0.1	42	40	39	36	29	10	<16	<16	16

XB-H260

MOTOR CURREN	ITS
FLC (A)	SC (A)
1.3	1.3
1.3	1.3


dBA-Spherical free field radiation at a distance of 3m.

For accurate figures, please refer to Nuaire Fan Selection Programme at www.nuaire.co.uk, alternatively call Nuaire on 029 2085 8200.

DIMENSIONS (mm) AND WEIGHT (kg)

				_
MODEL	A	В	С	WEIGHT
XB-H130	1250	950	359	125

VR H130 1250 950 359 125	MODEL	Α	В	С	WEIGHT
AD-11130 330 333 123	XB-H130	1250	950	359	125



	Selector prog
XB-H260	
С	


C dimension is unit height including mounting bracket. For further A B C WEIGHT dimensions, please refer to I&M or Nuaire Fan 1250 1700 359 175

XBOXER HYBRID

ANCILLARIES & DIMENSIONS

WALL SLEEVE XB-H130-WS XB-H260-WS

Wall sleeve for use with XB-H External Weather Louvre. Galvanised finish as standard with optional Signal White RAL 9003 paint finish.



External weather louvre painted in Goose Wing Grey BS 10A05 as standard.



Glazed wall sleeve for use with XB-H Glazed Weather Louvre. Galvanised finish as standard with optional Signal White RAL 9003 paint.



Glazed wall louvre painted in Goose Wing Grey BS 10A05 as standard.

ANCILLARIES CODING XB-H130-WS-P

XB - H 130 - WS - P

SAMPLE CODING

- 1. XBOXER range
- 2. Hybrid
- 3. Unit size 130 or 260
- 4. WS Wall sleeve
- L External weather louvre
- GS Glazed wall sleeve
- GL Glazed weather louvre
- 5. P Painted to Signal White RAL9003 (GS and WS only) No suffix – Natural Aluzinc finish

DIMENSIONS (mm) AND WEIGHT (kg)

MODEL	A	В	С	WEIGHT
XB-H130-WS	450	958	327	10
XB-H130-L	118	1036	405	15
XB-H130-GS	138	958	334	5
XB-H130-GL	102	955	387	20
XB-H260-WS	450	1708	327	25
XB-H260-L	118	1786	405	30
XB-H260-GS	138	1708	334	10
XB-H260-GL	102	1707	387	35

For further details, mounting bracket dimensions or unit mounting points, please refer to I&M.

XBOXER HYBRID

LPHW

If cold draughts become an issue in a classroom environment, Nuaire offers a retrofit LPHW module to temper or heat incoming air depending on requirement. This ensures that air quality is kept at a high standard with consistent air changes, whilst incoming air is tempered as not to cause cold draughts.





Both tempered and primary heating options are available, making XBOXER Hybrid with LPHW a complete heating solution for hybrid ventilation projects.

RETROFIT INSTALLATION

Unlike many Hybrid LPHW coils on the market which are installed inside the unit itself, XBOXER Hybrid LPHW modules are optional ancillaries. As such, they are suitable for a retrofit installation, meaning coils can be purchased and installed at a later date if unforeseen cold draughts are discovered post-occupancy.

O Hybrid LPHW coils are not handed and can be flipped to have bare tails on either side. This ensures complete design and installation flexibility.



For animations of our retrofit LPHW coils, plus 3D models of all our Hybrid ancillaries take a look at our Sketchfab library at www.sketchfab.com/nuaire

XBOXER HYBRID

LPHW DIMENSIONS & COIL DATA

XB-H130 LPHW

XB-H260 LPHW

XBOXER Hybrid bolt-on LPHW heating coil.

DIMENSIONS (mm) AND WEIGHT (kg)

MODEL	А	В	С	WEIGHT
XB-H130 LPHW	350	950	325	35
XB-H260 LPHW	350	1700	325	65

C dimension is coil height including mounting bracket. For further dimensions, please refer to the I&M.

CODING

XB-H130-L4P-P

XB-H130L4P-P | | | | | | | 1 2 3 4 5 6 7

SAMPLE CODING

- 1. XBOXER range
- 2. Hybrid
- 3. Unit size 130 or 260
- 4. L LPHW heating coil ancillary
- 5.2 2 port valve
- 4 4 port valve
- No suffix supplied with bare coils
- 6.P Primary heating
- T Tempered heating
- 7. Painted Signal White RAL 9003 (optional)

LPHW PRIMARY HEATING COIL DATA

CODE	LPHW DEG (°C)	AIRFLOW (m³/s)	OUTPUT (kW)	AIR OFF TEMP (°C)	FLOW		PIPE CONNECTION (mm)			VALVE △P100 (kPa)		VALVE TYPE	Z FACTOR
XB-H130-LP2	LPHW 80/60	0.128	5.04	32	0.062	11	15	600	17	-,-		2-PORT	700
XB-H130-LP4	LPHW 80/60	0.128	5.04	32	0.062	11	15	300		0.41	1.6	4-PORT	700
XB-H260-LP2	LPHW 80/60	0.256	7.56	24	0.092	5.4	15	600	16.4	-,-		2-PORT	128
XB-H260-LP4	LPHW 80/60	0.256	7.56	24	0.092	5.4	15	300	-:-	0.44	1.6	4-PORT	128

LPHW TEMPERED HEATING COIL DATA

CODE	LPHW DEG (°C)	AIRFLOW (m³/s)					PIPE CONNECTION (mm)	VALVE △PMAX (kPa)	△PMIN				Z FACTOR
XB-H130-LT2	LPHW 80/60	0.128	2.49	15	0.03	0.4	15	600	16.4	-,-		2-PORT	440
XB-H130-LT4	LPHW 80/60	0.128	2.49	15	0.03	0.4	15	300		0.53	1.6	4-PORT	440
XB-H260-LT2	LPHW 80/60	0.256	4.97	15	0.061	2.5	15	600	15	-:-	-,-	2-PORT	73
XB-H260-LT4	LPHW 80/60	0.256	4.97	15	0.061	2.5	15	300		0.43	1.6	4-PORT	73

△ Pmax = maximum permissible differential pressure across the valve's control path, valid for the entire actuating range of the motorized valve.

 \triangle P100 = differential pressure across the fully open valve and control path A \boldsymbol{D} AB by a volume flow %V 100.

 \triangle Pmin = minimum differential pressure required across the valve's control path, so that the difference pressure regulator works reliably.

 $Kvs = nominal flow \ rate \ of \ cold \ water \ (5...30\ ^\circ C) \ through \ the \ fully \ opened \ valve \ (H100) \ at \ a \ differential \ pressure \ of \ 100\ kPa \ (1\ bar).$

XBOXER HYBRID

CONTROLS AND SENSORS

As per BB101, teachers must have complete control over the ventilation in a classroom and have an understanding of how to use it. XBOXER Hybrid's controllers are designed to give teachers control over the classroom hybrid ventilation system, whilst ensuring controls are simple to understand and use.



XB-HMK

Standard MK user controller with rocker switch for boost, auto and off. LED lights alert the teacher as to when the unit is in Fan Assist mode and when the indoor air quality is poor and windows should be opened to assist in ventilating the space. Suitable for cable trunking installation. 20m cable included.



XB-HMK-H

Standard MK user controller with rocker switch for boost, auto and off and separate rocker switch to increase or decrease LPHW coil temperature. LED lights alert the teacher as to when the unit is in Fan Assist mode and when the indoor air quality is poor and windows should be opened to assist in ventilating the space. Suitable for cable trunking installation. 20m cable included.



XB-HBC

Key-operated user control for boost, auto and off. Key operation ensures the controller cannot be tampered with. The key must be left in the controller when set to boost or off – this ensures that unit is returned to auto mode and not left in boost/off at the end of the day when the teacher returns key to lanyard. Comes with traffic light IAQ indicator. 20m cable included.



XB-HCO2

Room mounted CO_2 and temperature sensor with traffic light LED indicator. Traffic light refers to air quality in the room:

*Green - indicates good indoor air quality; unit will run in Dormant or Natural mode.

*Amber - indicates substandard indoor air quality; unit will run in Fan Assist mode.

*Red - indicates poor indoor air quality; unit will Boost.



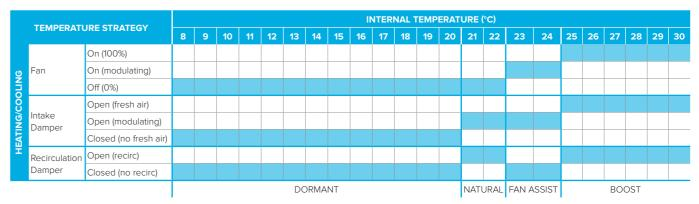
XB-HCD

Commissioning device with magnetic back to mount to unit whilst commissioning. SD card is included for program and set-point loading – this means commissioning can be carried out on one Hybrid system and then repeated quickly to the other systems on site, greatly reducing commissioning time. One required per site.

XBOXER HYBRID

CONTROL STRATEGY

WHEN OUTDOOR TEMPERATURES >15°



	CO ₂ STRATEGY		INTERNAL CO ₂ LEVELS (ppm)																	
			400	500	600	700	800	900	1000	1100	1200	1300	1400	1500	1600	1700	1800	1900	2000	
	Fan	On (100%)																		
<u>o</u>		On (modulating)																		
E N		Off (0%)																		
Ö		Open (fresh air)																		
DN N	Intake Damper	Open (modulating)																		
HEATING/COOLING	Damper	Closed (no fresh air)																		
Ī	Recirculation	Open (recirc)																		
	_	Closed (no recirc)																		
					ORMAN	Т		NATURAL FAN ASSIST								BOOST				

WHEN OUTDOOR TEMPERATURES <15°

TEMPERATURE STRATEGY		INTERNAL TEMPERATURE (°C)																					
TEMPERAT	URE STRATEGT	8	9	10	11	12	13	14	15	16	17	18	19	20	21	22	23	24	25	26	27	28	29
	On (100%)																						
Fan	On (modulating)																						
	Off (0%)																						
	Open (fresh air)																						
Intake Damper	Open (modulating)																						
Damper	Closed (no fresh air)																						
Recirculation	Open (recirc)																						
Damper	Closed (no recirc)																						

CO₂ STRATEGY		INTERNAL CO ₂ LEVELS (ppm)																	
		400	500	600	700	800	900	1000	1100	1200	1300	1400	1500	1600	1700	1800	1900	2000	
HEATING/COOLING		On (100%)																	
	Fan	On (modulating)																	
		Off (0%)																	
		Open (fresh air)																	
NG/	Intake Damper	Open (modulating)																	
EATI	Damper	Closed (no fresh air)																	
	Recirculation	Open (recirc)																	
	Damper	Closed (no recirc)																	
					ORMAN	Т		NAT	URAL		F	AN ASSIS	ST				BOOST		

XBOXER HYBRID

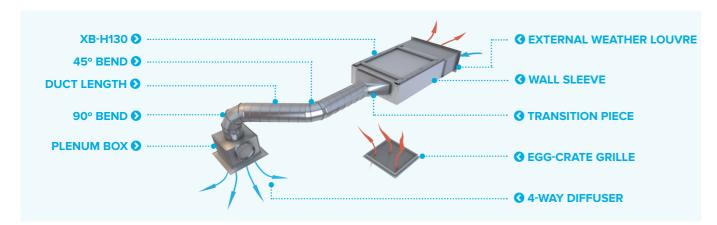
DUCTED INSTALLATION

For projects which have a ceiling void and require the unit to be hidden completely out of sight, a ducting kit is available for the XBOXER Hybrid range. Using a ducted installation will also reduce overall noise breakout from the unit to the classroom.

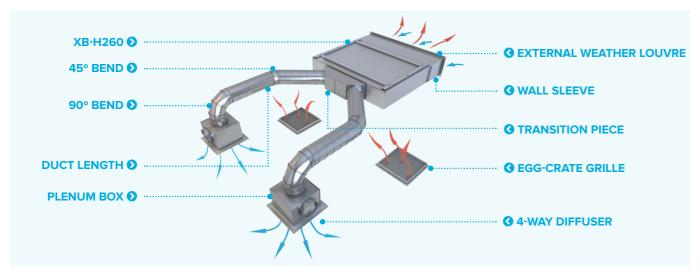
TYPICAL DUCTED XBOXER HYBRID UNIT

A typical ducted XBOXER Hybrid system will allow the unit to be installed in a ceiling void and ducted into the room. A louvre connected to a plenum box will supply fresh air into the room from the unit, whilst air is extracted through an egg-crate grate in the ceiling.

XB-H130 DUCTED INSTALLATION



XB-H260 DUCTED INSTALLATION



Z FACTORS

ITEM	CODE	Z FACTOR		
Futowood woodlood love we	XB-H130-L	719		
External weather louvre	XB-H260-L	236		
Mall als acce	XB-H130-WS	84		
Wall sleeve	XB-H260-WS	26		
Donate al lite	XB-H130-DKIT1	162		
Ducted kit	XB-H260-DKIT2	156		

Z FACTOR CALCULATION Resistance = Z^* Q^2 Where Z = factor Q = air volume flowrate in m^3/s

XBOXER HYBRID

DUCTING KITS

XB-H130 DUCTING KIT

Ducting kit for XB-H130 unit includes:

- 1 x Duct length
- ✓ 1 x 90° bend
- ♥1x45° bend
- ✓ 1 x Plenum box
- √ 1 x 4-way diffuser

Kit code: XB-H130-DKIT1

XB-H260 DUCTING KIT

Ducting kit for XB-H260 unit includes:

- √ 1 x XB-H260 transition piece
- 2 x Duct length
- 2 x 90° bend
- 2 x Plenum box
- 2 x 4-way diffuser

Kit code: XB-H260-DKIT1



XB-H130 TRANSITION PIECE Circular spigot attachment to Ø250mm.




XB-H260 TRANSITION PIECE Circular spigot attachment to Ø250mm.



90° BEND 90° spiral duct bend Ø250mm.



45° BEND 45° spiral duct bend Ø250mm.



DUCT LENGTH 3m spiral duct length Ø250mm.



PLENUM BOX
Acoustically-lined plenum box
with end cap. 2 x Ø250mm
spigots to 450 x 450mm



4-way diffuser for use as supply louvre (white). Outside dimensions: 600 x 600mm.



Ceiling egg-crate for use as extract grille (white). Outside

dimensions: 600 x 600mm.

For further dimensions please contact Nuaire.



XBOXER HYBRID

CONSULTANT SPECIFICATION

UNIT DESCRIPTION

The unit shall be manufactured from Aluzinc metal as a monocoque design lined with Barafoam for high sound absorption characteristics. The unit shall incorporate a high efficiency, low energy EC blower. The fans will have the ability to vary speed control between trickle and max output to ensure supply to limit the CO₂ and temperature gains in the classroom.

The unit shall have three basic modes of operation automatic, manual boost and manual off which allow the end user full control over the room conditions.

The unit as standard comes with a recirculation path for winter conditions to ensure adequate temperature delivery in the supply stream to maintain temperature differential between supply and room conditions for user comfort.

The unit will contain a separate discharge path to ensure that poor quality room air always has an escape regardless of winter or normal mode of operation.

The breakout and supply sound noise will be always maintained under BB93 while under normal operation, which still allows the unit to provide adequate fresh air to the room.

Available as standard Aluzinc finish, with the options for painted external panels to blend into classroom environments when exposed.

CONTROLS

The control system for the unit will consist of the unit components, controller, sensor and user interface. The sensor will monitor inroom CO₂ and Temperature outputting this as over the fan and dampers against in-room a digital signal back to the controller, which conditions and the unit will not overcool will in turn adjust the room condition using proportional control on integral dampers and having minimum room conditions to achieve. fans. The user control will enable the end user limited control over the operation of the a constant air-flow when fan assist is enabled unit by allowing them to turn it into 'stand by' for guaranteed ventilation rates and room and also into boost when the CO2 or Temp is condition control. in fan-assist mode.

The controller can be used in standalone mode or networked through RS-485 for BACnet MS/TP. Through BACnet the system user can control scheduling, monitor sensors, adjust set-points and fault monitor. In Standalone mode the controller's internal scheduling can be utilised.

There will be two versions of user control available with a key operated switch being available to units without LPHW and allows for limited access controls to avoid tampering on site. Both user interfaces will contain visual feedback to show the end user the current room conditions.

The unit will feature a re-circulation damper for winter condition operation, and also to provide a low resistance natural air-path during the summer.


The unit is designed to mitigate draughts and also to provide a low energy solution, this is achieved by proportional control the room during boost and fan-assist by However the unit is also capable of providing

The system will have alarm feedback to the controller which is accessible over BMS; this alarm will give a clear description of where the fault has occurred and the status of the unit.

NOTES	



NOTES



NOTES	

HYBRID VENTILATION

WWW.NUAIRE.CO.UK/HYBRID

COMMERCIAL

WWW.NUAIRE.CO.UK/COMMERCIAL

RESIDENTIAL

WWW.NUAIRE.CO.UK/RESIDENTIAL

INTERNATIONAL

WWW.NUAIRE.CO.UK/INTERNATIONAL

